

EAB 101 (Basic Series)

Product Description

- Ergonomic Head and Foot Articulation
- Built with Heavy Duty Steel Frame
- Powered by German Twin Motor System with 1-year warranty
- Versatility with 3 preset positions
- Under-bed LED Lighting (Optional)
- · Ultra-Quiet Bed Movement
- Max Weight Capacity: 300kg
- Available Size : Single Size (850X1500)

Super-Single (1010X1500) Queen Size (1450X1500) Single-King (850X1500 x2)



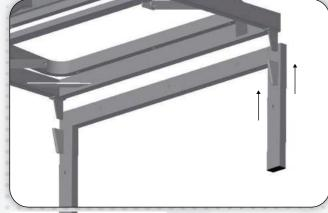
Preset Positions







Special Features





Knockdown Joint Design





EAB 201 (Performance Series)

Product Description

- Ergonomic Head and Foot Articulation
- Built with Heavy Duty Steel Frame
- Powered by German Twin Motor System with 1-year warranty
- · Versatility with 5 preset positions and 2 customizable position
- Under-bed LED Lighting
- Ultra-Quiet Bed Movement
- Zero Wall Clearance
- Max Weight Capacity: 300kg
- Available Size : Single Size (850X1500)

Super-Single (1010X1500) Queen Size (1450X1500) Single-King (850X1500 x2)



Preset Positions

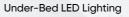


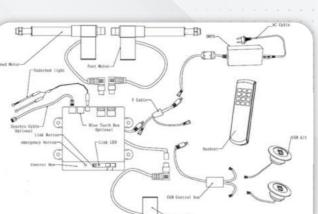




Special Features









Zero Wall Clearance

Standard Components





EAB 301 (Home Care Series)

Product Description

- Ergonomic Head and Foot Articulation
- Built with Heavy Duty Steel Frame
- Powered by German 4-motor system with 1-year warranty
- Versatility with 10 preset positions with 3 customizable position
- Suitable for residential aged care facilities, retirement homes and assisted living solutions
- Airport-grade castor wheels for easy maneuverability
- Elevation Range of 200mm to 750mm
- Max Weight Capacity: 300kg
- Available Size : Single Size (850X1500) Super-Single (1010X1500)



Preset Positions







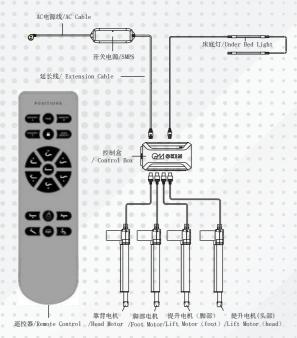












Standard Components





EAB Specs Comparison

Specification	EAB 101	EAB 201	EAB 301
Series	Basic Series	Performance Series	Home Care Series
Ergonomic Head & Foot Articulation	Yes	Yes	Yes
Motor System	Powerd by German Twin Motor System with 1-year warranty	Powerd by German Twin Motor System with 1-year warranty	Powerd by German Quad Motor System with 1-year warranty
Max Weight Capacity	300 KG	300 KG	300 KG
Versatility	3 preset positions	5 preset positions & 2 customizable position	10 preset positions & 3 customizable position
Ultra-Quiet Bed Movement	Yes	Yes	Yes
Zero-Wall Clearance	No	Yes	No
Bed Elevation	No	No	Elevation Range From 200mm to 750mm
Castor Wheels	No	No	Yes - Airport grade castor wheels for easy maneuverability
Under-Bed LED Lighting	Optional	Yes	Yes
Knockdown Joint Design	Yes	No	No
Zero Gravity Position	No	Yes	Yes
Size Available	Single Size (850 X 1500) Super-Single (1010X1500) Queen Size (1450X1500) Single-King (850X1500 x2)	Single Size (850 X 1500) Super-Single (1010X1500) Queen Size (1450X1500) Single-King (850X1500 x2)	Single Size (850 X 1500) Super-Single (1010X1500)